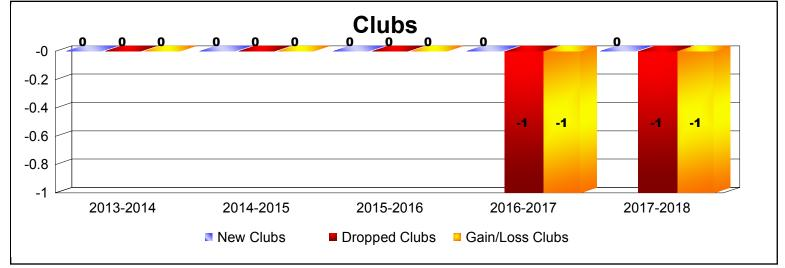
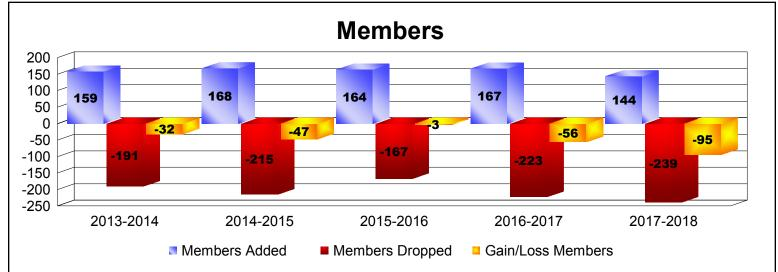
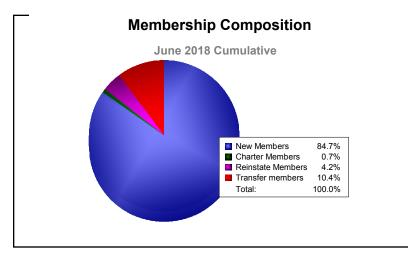
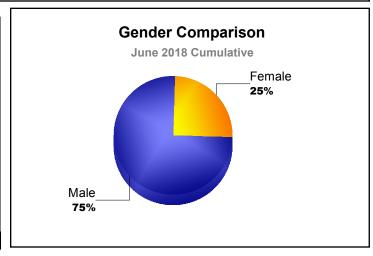
District 13 OH5 As of June 2018 Cumulative

Year	New Clubs	Dropped Clubs	Gain/ Loss Clubs	New Members	Charter Members	Reinstate Members	Transfer Members	Total Member Added	Total Members Dropped	Gain/ Loss Members
2013-2014	0	0	0	143	1	8	7	159	-191	-32
2014-2015	0	0	0	149	1	6	12	168	-215	-47
2015-2016	0	0	0	151	1	3	9	164	-167	-3
2016-2017	0	-1	-1	149	1	10	7	167	-223	-56
2017-2018	0	-1	-1	122	1	6	15	144	-239	-95
Average	0	0	0	143	1	7	10	160	-207	-47









MBR0065 Page 1 of 1 8/27/2018 9:25:36AM